

The focal point of a well conceived bathroom is always the bath.

The Renaissance designs in this brochure illustrate just how innovative and stylish your bathroom can be. The range has been created to suit all needs. So from spa baths to unusual shapes such as rectangular, corner, shower baths, or free standing baths, you will not have to compromise your bathroom design.

Just as there is an art in creating a beautiful shape, so too is there an art in manufacture. Utilising expertise from around the world we design and construct our own manufacturing equipment, employing state of the art technology to ensure the quality of the product that reaches you is undeniable.

When it comes to judging the finished product there is no substitute for the human eye. Meticulous inspection at each stage, particularly in the finishing and polishing area, combines art with the science of manufacture.

Equal care is taken in packing so that everything arrives in the same pristine condition as it left us.

Only your eye is good enough. We hope you will find what you like and like what you find.





MANUFACTURERS OF QUALITY ACRYLIC BATHS, AIRSPA'S, SHOWER TRAYS & EASY ACCESS BATHS

Armour Plus Four Great reasons

Armour Plus is a special process which has been developed to create a very rigid, super-strong acrylic bath.

Renaissance has produced the modern equivalent of the old cast iron bath but with a better surface and a warmer touch. How do we do this?

Outer surface. High gloss acrylic. Solid colour won't fade or rub off.

LAYERTWO
Glass reinforced Polyester provides strength & high impact resistance.

LAYERTHREE
Special mix of Polyester resin & glass fibre increases torsional rigidity.

"Blue" mix of Polyester resins seal the shell & completes the lamination.

Whereas most acrylic baths are constructed in two layers, Renaissance Armour Plus baths have four layers. Each one is designed to provide extra strength exactly where it is needed. This requires manufacturing to a high degree of accuracy such as that which is provided in the motor industry by robots. So we decided to use robotics to do this exacting job for us.



ARMOUR PLUS FINSH AVAILABLE ON ALL BATHS

Liten



Bath
Liten 1200 x 685mm
Liten 1300 x 685mm

Kelso



Bath
Kelso 1480 x 685mm
Kelso 1580 x 685mm

Uno







Uno End Shot

Felix






Bath
Felix 1480 x 680mm
Felix 1580 x 680mm
Felix 1680 x 680mm
Felix 1680 x 745mm
Felix 1780 x 795mm

Inca







Carmen







Jubilee



Bath
Jubilee 1700 x 700mm
Jubilee 1700 x 750mm
Jubilee 1800 x 800mm
Jubilee 1800 x 900mm



Jubilee End Shot

Grove




Bath	
Grove 1600 x 700mm	
Grove 1700 x 700mm	
Grove 1700 x 750mm	

Cultura



Bath	
Cultura 1700 x 700mm	
Cultura 1700 x 750mm	
Cultura 1800 x 800mm	

Mirage



Bath
Mirage 1700 x 700mm
Mirage 1700 x 750mm
Mirage 1800 x 800mm

Alveus 1700 x 700mm



Bath
Alveus 1700 x 700mm
Alveus 1700 x 750mm
Alveus 1700 x 800mm
Alveus 1800 x 800mm



Alveus End Shot


Ashcot




Bath
Ashcot 1700 x 700mm
Ashcot 1700 x 750mm
Ashcot 1700 x 800mm
Ashcot 1800 x 800mm



Ashcot End Shot




Fibonacci






Bath
Fibonacci 1700 x 750mm

Delta



Bath
Delta 1600 x 700mm
Delta 1700 x 750mm

Belize



Bath
Belize 1500 x 700mm

Amble



Bath

Amble 1700 x 700mm

Abbruzzi 1700 x 750mm



Bath

Abbruzzi 1700 x 750mm

Abbruzzi 1900 x 900mm

Ryal



Bath

Ryal 1700 x 750mm

Krest



Bath

Krest 1700 x 800mm

Buxton



Bath

Buxton 1800 x 800mm

Quarta



Bath

Quarta 1650 x 725mm

Tiepolo 1500 x 1000mm Offset Left hand model shown. Right hand model also available






Tiepolo Panel Height: 515mm

Gauguin 1200





Gauguin Panel Height: 515mm

Linda 1400





Height: 575mm Linda Panel

L Design 1685mm x 820mm x 695mm





Bath Screen
Front Panel
End Panel

P Design 1695 x 845mm x 695mm





Bath Screen
Front Panel
End Panel



Right hand model shown. Left hand model also available

Melrose Shower Bath - 1700 x 750mm



Shower baths

Compact Space Saver



Left hand model shown Right hand model also available

Overall height including bath screen - 1950mm



Serena 1550 x 900mm



Left hand model shown Right hand model also available

Overall height including bath screen - 1950mm



Calypso 1500 x 850mm / 1700 x 850mm



Left hand model shown Right hand model also available

Overall height including bath screen - 1950mm



Dynamo 1700 x 850mm




Left hand model shown Right hand model also available

Overall height including bath screen - 2150mm



Uno Panels





Modular 800mm End Panel

Uno 1700mm Front Panel Uno 700mm End Panel Uno 750mm End Panel
--



Premier 1700mm Front Panel	Premier 800mm End Panel
Premier 1800mm Front Panel	Premier 900mm End Panel





Solus 1700 x 800mm



Alta 1700 x 800mm



Aureus 1675 x 810mm



Solus plinth bath 1700 x 800mm Bath only supplied



Arcus 1675 x 810mm



Calista 1700 x 750mm

Integral Front Panel (2 end panels supplied).



MANUFACTURERS OF QUALITY ACRYLIC BATHS, AIRSPA'S, SHOWER TRAYS & EASY ACCESS BATHS

25 Year Guarantee

By using high quality materials and advanced manufacturing techniques, Renaissance make baths which carry a 25 year guarantee against manufacturing or material defects. At their discretion Renaissance will either replace a faulty product or refund the cost. Consequential loss is not covered.

This guarantee only applies to the original domestic purchaser.

Proof of purchase will be required.

www.renaissance-baths.co.uk

Contact Us

Pennywell Industrial Estate, Sunderland, Tyne & Wear SR4 9EN.

T: 0191 534 6061 F: 0191 534 3626 sales@armour-plastics.com www.renaissance-baths.co.uk

We endeavor to provide accurate information but product development may alter certain specifications



GOT A SMART PHONE

Visit your app store to find a bar code reader for your device

